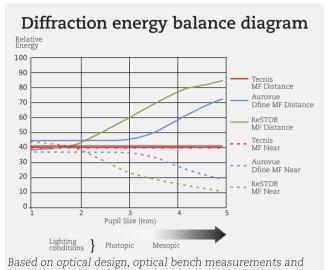


# Aurovue Dfine Suited for cataract patients with presbyopia seeking spectacle-free vision for everyday activities



numerical simulations

Y Superior image quality at distance vision compared

- to Tecnis Multifocal
- Y Superior image quality at near vision compared to ReSTOR Multifocal

### Aurovue Dfine clinical results

Number of patients implanted Dfine MFIOL

bilaterally : 160 patients

Study period : 2 years (one year completed)
Visual acuity : Both eyes (1 year post OP result)

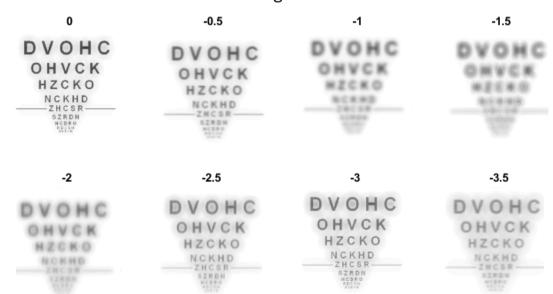
#### Visual acuity - Both eyes (1 year Post-op result)

No. of patients - 138			
UCBDVA	%	UCBNVA	%
6/6p or better	92.75	N6	98.55


## Spectacle independence in 93% cases

UCBDVA – Un corrected bilateral distance visual acuity UCBNVA – Un corrected bilateral near visual acuity.

#### AUROVUE Dfine - Through numerical simulations



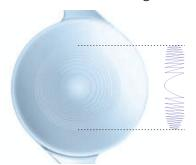
## AUROVUE Dfine - Through focus measurements





## Aurovue Dfine Multifocal IOL

The 11 concentric rings are designed for tropical eyes.



Central diffractive and apodization optimized to work even under low-light conditions



# Designed with precision in sight

- 11 diffractive zones for the best near and distance vision
- Negative aberration optic for better contrast sensitivity
- Force-enduring haptics for greater stability and better centration

# Truedge technology: developed for successful long term outcomes

 360° square edge on the posterior side exerts more pressure on the posterior capsule compared to rounded edge and creates a capsular bend that prevents cell migration behind the optic.



Projected posterior edge at the optic-haptic junction and a 3° vault of the haptic ensures 360° capsular contact and prevents epithelial cell migration through the optic haptic junction

# Aurovue Hydrophobic IOLs

- Glistening-free optic to reduce discomfort to patient
- High Abbe number of 55 with less chromatic aberration
- Optimal refractive index of 1.47 reduces reflection and visual disturbance
- Pre-loaded disposable delivery system
- · Adaptability to different capsular bag sizes
- Negative spherical aberration of -0.15µ

#### Design characteristics

Optic diameter : 6.0mm Overall length : 12.50mm

Optic design : Apodized diffractive

Aspheric (Negative aberration)

Haptic design : Force-enduring haptics

Convexity : Bi-Convex

Angulation : 3°

Square edge : 360° Truedge

A constant : 118.70 ACD value : 5.0mm

Diopter range : 10.0 D to 15.0 D in 1 D increment

: 15.0 D to 25.0 D in 0.5 D increment

Delivery system : Disposable preloaded injector and cartridge with 2.80mm incision

#### Material characteristics

Lens material : Hydrophobic acrylic

10% UV cut-off : 385 nm

Light transmittance : More than 90%

Glass transition temperature : 8°C Refractive index : 1.47

For more details please visit: www.aurovuedfine.com



Information published in this catalogue is subject to change without notification



Established in 1992, Aurolab is an integral part of the world-renowned Aravind Eye Care System. Aurolab focuses on transforming outcomes in ophthalmic care through knowledge-driven innovation.

No. 1, Sivagangai Main Road, Veerapanjan, Madurai 625 020, India. Tel: +91 452 3096100. Fax: +91 452 2446200 Email: info@aurolab.com, Web: www.aurolab.com

Model No.: HP760AD3